



CARBON
DISCLOSURE
REPORT
OF VEHICLE AND
MORTGAGE
LOAN ASSET
CLASS

Reporting Period:
Up to July 16th 2023
(End of Fiscal Year in Nepal)







At Laxmi Sunrise, we understand the pressing need to address climate change and its farreaching consequences. As a signatory of the Partnership for Carbon Accounting Financing (PCAF) since December 2021, we have committed to quantifying and disclosing the greenhouse gas (GHG) emissions associated with our lending activities. This report presents an analysis of the carbon footprint of our motor vehicle loan and mortgage loan portfolios for the financial year 2022/23.

PORTFOLIO OVERVIEW

As of July 2023, our motor vehicle loan portfolio amounted to \$33.70 Million*, while our mortgage loan portfolio stood at \$174.55*Million. The analysis covered 85.97% (\$28.98 Million*) of the motor vehicle loan portfolio and 92.92% (\$162.19 Million*) of the mortgage loan portfolio.

*Note: \$1=NPR 131.77



EMISSIONS BREAKDOWN

The report reveals that our financed passenger vehicles and vans were responsible for 1,846.94 tCO2e (tonnes of carbon dioxide equivalent) emissions, while financed buses accounted 1,797.57 tCO2e. Residential buildings financed through our mortgage loans emitted 12,320.60 tCO2e. In total, the emissions from vehicles and residential properties financed by Laxmi Sunrise Bank amounted to 15,965.11 tCO2e in the year 2022/23.

EMISSIONS INTENSITY

The emission intensity, which represents the amount of carbon dioxide equivalent emissions generated per unit of financial activity, stood at 125.72 tCO2e/Million for our motor vehicle loan portfolio and 74.14 tCO2e/Million for our mortgage loan portfolio.





METHOD OF CALCULATING GHG EMISSION

Our GHG emissions calculations follow the PCAF Global GHG Accounting Standards for the Financial Industry, ensuring a standardized and transparent approach.



FINANCED EMISSION

Motor Vehicle Loans & Mortgage Loans



REGION

Asia Pacific



COUNTRY

Data for Passenger Car, Van: **Nepal**Data for Buses: **India**Data for Mortgage Loan: **Nepal**



YEAR

MV Loan: 2020 Mortgage Loan: 2019



METHODOLOGY OPTION

For Passenger Car, Van: 2b For Bus: 3a



SCORE

Score: 3 and 4 Weighted Average Data Score: 3.03



SOURCE

PCAF MV Data 2020, EEA Passenger Vehicle Mortgage: Guidehouse insights



VEHICLE TYPE

Passenger Car, Vans and Buses



MORTGAGE TYPE

Residential Building



FUEL TYPE

Petrol, Diesel, Electric

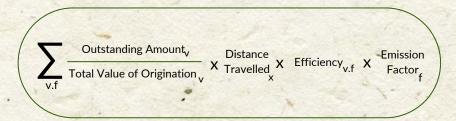
*MV: Motor Vehicles







SCORE 3 (FOR PASSENGER VEHICLE AND VANS)



Where x is the estimated distance travelled of motor vehicle with model v, based on regional statistical data, and where f is the fuel type of motor vehicle model v.

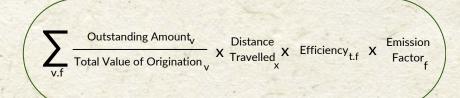
Estimated vehicle-specific emissions, where emissions are calculated based on estimated vehicle distance traveled for a specified vehicle with data collected from official statistics.

Option 2b: Distance traveled is estimated based on regional statistical data. Emissions are calculated using estimated fuel consumption and fuel type-specific emission factors.

*Note: For Score 3 (Passenger Vehicle and Vans) since emission factors for some of the vehicles weren't provided, we have utilized proxy vehicles of same type.



SCORE 4 (FOR BUSES)



Where x is the estimated distance travelled of motor vehicle with model v of type t, based on regional statistical data, and where f is the fuel type of motor vehicle model v.

Vehicle emissions are calculated based on vehicle efficiency and fuel type (fossil or electricity) from known vehicle type (vehicle make and model are unknown) and estimated vehicle distance traveled derived from local or regional statistical data.

Option 3 a: Distance traveled is estimated based on local or regional statistical data. Emissions are calculated using estimated fuel consumption and fuel type-specific emission factors.

*Note: For Score 4, bus data was not provided for Nepal, thus we have utilized the average emission data of buses from India.

Carbon Disclosure Report of Motor Vehicle and Mortgage Loan Asset Class (FY 2022/2023)

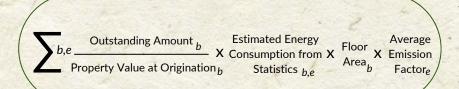




MORTGAGE LOAN

This asset class includes on-balance sheet loans for specific consumer purposes—namely the purchase and refinance of residential property, including individual homes and multi-family housing with a small number of units. This definition implies that the property is used only for residential purposes and not for commercial activities.

SCORE 4



Where b is the building included in the mortgage, and e is the primary energy source used in the buildings.

The emission factors for PCAF data quality score 4 are stated in the Standard to be estimates of building energy consumption per floor area based on building type and location-specific statistical data, and floor area financed. The PCAF Database goes one step further and provides emission factors that combine estimated energy consumption from statistics together with regional average emissions from energy consumption.

Option 2b: Estimated building energy consumption per floor area based on building type and location-specific statistical data AND the floor area are available. Emissions are calculated using estimated building energy consumption and average emission factors specific to the respective energy source

We assign a data quality score 3 (option 2b) to Motor Vehicle Loans (Passenger Vehicle and Vans), a score 4 (option 3a) to buses and Score 4 (option 2 b) to Mortgage Loan. This decision aligns with the General Description of data quality provided by PCAF.

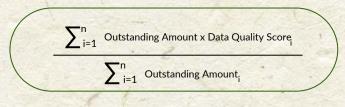






WEIGHTED DATA QUALITY SCORE

Data quality score is likely to vary depending on the type of assets and emissions categories. To precisely represent data quality, financial institutions follow the financed emissions standard, which mandates normalizing data quality scores based on each asset class and sector's outstanding loan. This ensures a fair comparison and disclosure of the best data quality representation.



where i= borrower or investee

PCAF DISCLOSURE REPORT

ASSET CLASS	TOTAL ASSET CLASS (in \$USD)	TOTAL OUTSTANDING LOANS COVERED (in \$USD)	COVERAGE (%)	
Motor Vehicle Loan	33,708,599.68	28,988,357.50	85.97	
Passenger Vehicle and Van		27,879,402.47		
Buses		1,108,955.03		
Mortgage Loan	174,559,538.47	162,194,474.19	92.92	

ASSET CLASS	ABSOLUTE EMISSION (TCO2e)		SCOPE 1	EMISSION INTENSITY	DATA QUALITY	WEIGHTED DATA
	SCOPE 1 TCO2 E	SCOPE 2 TCO2 E	AND SCOPE 2	(TCO2E/ MILLION \$)	SCORE	QUALITY SCORE
Motor Vehicle Loan	3,642.46		3,644.51	125.72		3.04
Passenger Vehicle and Van	1,844.88	2.06	1,846.94		3.00	
Buses	1,797.57		1,797.57		4.00	
Mortgage Loan	8,404.23	3,916.37	12,320.60	74.14	4.00	

^{*}Note: After calculating outstanding loan covered for Option 3 and Option 4, weighted data quality score for Motor Vehicle Scope 1 and 2 is determined to be 3.04.

^{*}Note: As of July 16th, 2023, the dollar value is \$131.77.





COMMITMENT TO SUSTAINABLE GROWTH

At Laxmi Sunrise, we are committed to driving sustainable growth and contributing to the achievement of the Paris Agreement and the United Nations Sustainable Development Goals (SDGs). We recognize the urgency of the climate crisis and are taking concrete steps to reduce our environmental impact:

Financing Green Projects

We are actively increasing our investments in eco-friendly initiatives, such as electric vehicles, renewable energy, sustainable agriculture, and green micro, small, and medium enterprises (MSMEs).

Transparency and Measurement

We are committed to increasing transparency around our financed emissions by measuring and reporting the carbon footprint of other asset classes.

Client Engagement

We are actively engaging with our clients to support their transition towards decarbonization and encourage sustainable practices.

Internal Carbon Footprint

We are measuring, reporting, and disclosing our bank's internal carbon footprint to drive continuous improvement.

Furthermore, we are implementing energy-efficient technologies, adopting eco-friendly office supplies, and utilizing digital tools to minimize paper consumption, all in an effort to reduce our direct environmental impact.







Laxmi Sunrise pledges to work tirelessly towards a greener and more sustainable future, addressing the pressing challenge of climate change and environmental risk head-on.